
# **Digital Preservation**

## **4C Focus Group Meeting**



NCDD

COALITIE
DIGITALE
DUURZAAMHEID

NATIONALE

May 13<sup>th</sup> 2014, Berlin Marcel Ras & Joost van der Nat

**Dutch National Coalition Digital Preservation** 

### **About our research**



## **Goals (start April – finish December)**



- 1. update of the picture of the "AS IS" situation of the present infrastructure for digital preservation (DPI) across the 5 domains
- 2. present costs incurred by the domains for DPI
- 3. estimate of growth (volume, complexity, diversity)
- 4. description of the "SOLL" situation of the infrastructure for DP
- 5. a "FIT GAP" analysis
- 6. scenario's for transition from "AS IS" to "SOLL"
- 7. estimate of required DPI budgets (next 5 years, 5 years after)
- 8. "prediction model" for estimating growth (volume and €)
- 9. definition of next phase, amongst which the development & implementation of a (national ?) cost model....

## **Cost Modelling is KEY**



#### **Results**

See the summary of your submitted information mapped into our categories. Check if this information is valuable.

#### Financial accounting categories (procurements and staff)

You defined that your organization has around: 18 Terabytes

Procurement category	Cost	% of raw cost	Cost per GB	Example average	Example peer
Hardware	819.868,67 €	18%	44,48 €/GB	6,92 <b>€</b> /GB	12,70 <b>€</b> /GB
Software	819.868,67 €	18%	44,48 €/GB	6,26 €/GB	9,42 <b>€</b> /GB
External or third party services	296.666,67 €	7%	16,10 <b>€</b> /GB	1,06 <b>€</b> /GB	0,00 <b>€</b> /GB

Staff role	Cost	% of raw cost	Cost per GB	Example average	Example peer
Producer	369.039,84 €	8%	20,02 €/GB	0,43 <b>€</b> /GB	0,00 <b>€</b> /GB
IT-developer	0,00€	0%	0,00 <b>€</b> /GB	10,19 <b>€</b> /GB	19,53 <b>€</b> /GB
Support / operations	1.245.509,46 €	28%	67,57 €/GB	10,19 <b>€</b> /GB	19,53 <b>€</b> /GB
Preservation analyst	176.930,96 €	4%	9,60 <b>€</b> /GB	11,66 €/GB	22,46 <b>€</b> /GB
Manager	599.689,74 €	13%	32,54 €/GB	4,95 <b>€</b> /GB	10,74 <b>€</b> /GB

Overhead	Cost	% of raw cost	Cost per GB	Example average	Example peer
Overhead	160.000,00 €	4%	8,68 <b>€</b> /GB	0,00 <b>€</b> /GB	0,00 <b>€</b> /GB

Total	4.487.574,00 €	100%	243,47 €/GB	51,66 €/GB	94,38 <b>€</b> /GB
Other (unmapped)	0,00€	0%	0,00 <b>€</b> /GB	0,43 <b>€</b> /GB	0,00 <b>€</b> /GB

### **About our research and 4C**



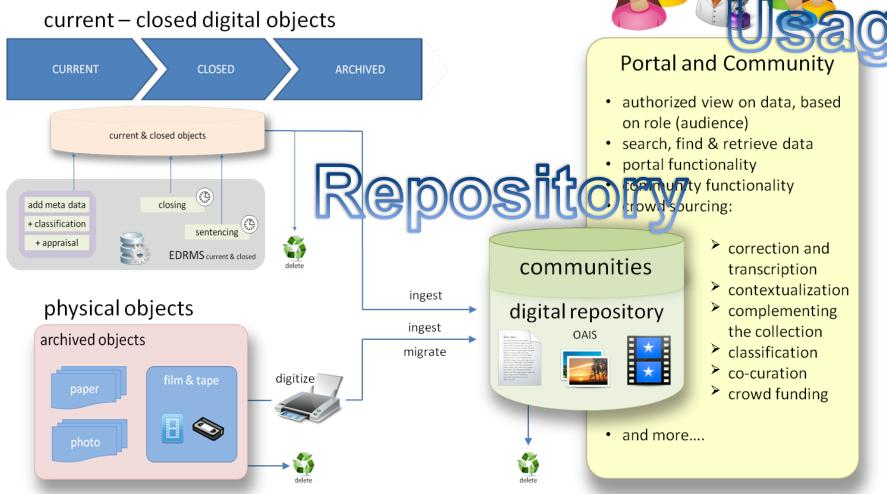
## View on "the world" of Digital Curation



research public at large COALITIE DIGITALE DUURZAAMHEID

internal





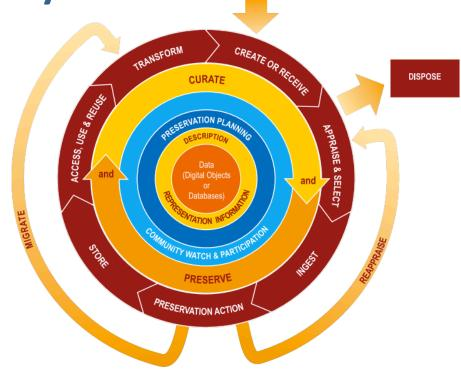
Digital object life cycle



NATIONALE COALITIE DIGITALE DUURZAAMHEID

the DCC model:





CONCEPTUALISE





#### The 6 OAIS functions as Services

(APARSEN WP21)



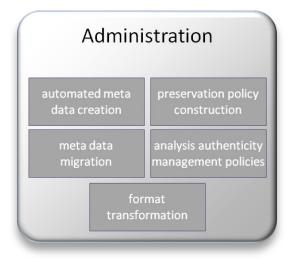
IATIONALE	
OALITIE	
DIGITALE	
DUURZAAMHEID	

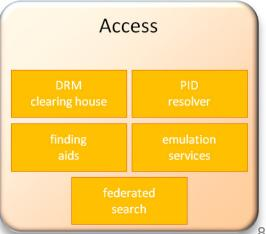
Ingest			
characterisation of SIPS	acquisition and maintenance representation info		
quality assurance	automated metadata		
of SIPS	creation/maint		
policy-based	format		
assessment of SIPs	transformation		



Data management







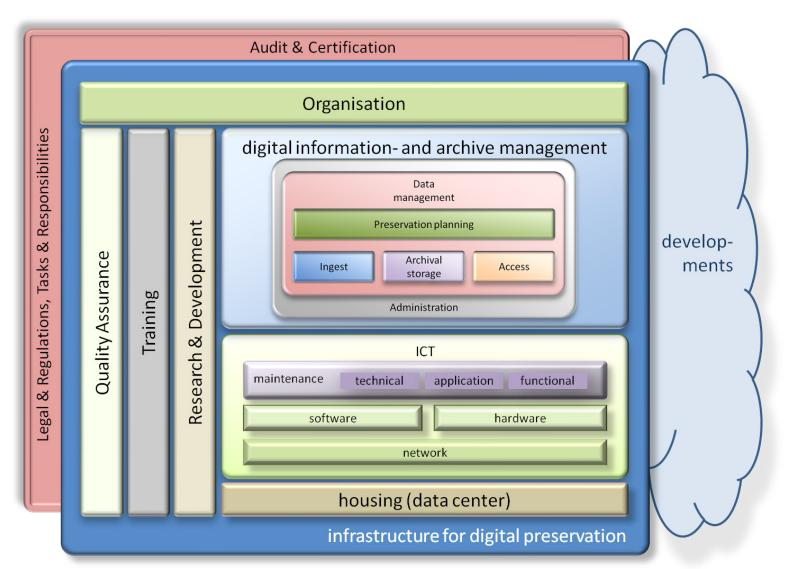
## View on Infrastructure Digital Preservation

NCDD

NATIONALE
COALITIE
DIGITALE

DUURZAAMHEID

(≠ Infrastructure for Digital Curation, as Create is missing!)



#### **4C for NCDD**



- A Cost Model is essential to us: "It is better to steal something good then to invent something bad". Even better: "to contribute to something good"!
- Next step in projects is defining projects focussed on implementation; of tools, processes, and costs models
- NCDD project should use outcomes of infrastructure project and 4C results
- Each domain has its own characteristics that influence Costs
- Calculate outcomes in € per Tb and in € per object
- Differentiate in Operational-, Capital-, and Project Costs
- Requirements for Cost Model
  - one universal model, or domain tailored?
  - use of reference figures (CCEx !) per domain ?
  - Benefits ?!? (essential for Business Case, those quantifiable in €'s...)

#### NCDD for 4C



- A vast network within one country
- A cross-domain focus
- Experience (in calculating costs and defining requirements)
- A test environment
- Collaboration starting from a coalition
- Figures (CCEx?)
- Considering to host the 4C project upon completion on our web site

#### **More information**

NCDD

NATIONALE
COALITIE
DIGITALE
DUURZAAMHEID

www.ncdd.nl

http://www.ncdd.nl/blog/

http://groups.google.com/group/ncdd-nieuws

Program Manager: Marcel Ras

marcel.ras@ncdd.nl

+3170 31 40 180

+316 1477 76 71

Researcher: Joost van der Nat

jvdnat@ncdd.nl

+316 5204 8788

